SOFT EDGE 50/51 CHAIR

PRODUCT FACT SHEET





SOFT EDGE 50/51 CHAIR

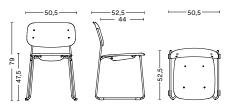
DESIGN BY ISKOS-BERLIN, 2020

Iskos-Berlin's Soft Edge series features an organically shaped seat and back, blending strong curves with extreme lightness to create a minimalistic design that optimises human-centric comfort. With its wooden seat and back in a variety of finishes combined with a steel-sled base, the Soft Edge 50/51 Chair offers uncluttered aesthetics, stability, and functionality. Its strength and stackability make it ideal for using in private, public, and contract environments – from homes to corporate spaces and cafés. Also available with an upholstered seat and in a fully upholstered version in a wide range of different fabric options.

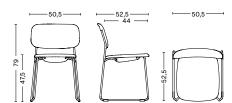
HIGHLIGHTS

- · Part of a family of dining chairs, bar stools, lounge chairs and stools with steel base or solid oak legs or polypropylene seat and back with steel base.
- ·Offers an ergonomic seating solution due to its increased level of back support.
- · 3-dimensional form based on the latest developments in moulded plywood technique using ordinary plywood.
- · EU Ecolabelled and FSC™ certified.
- · Variety of seat and base colours and finishes.
- · Available in a wide variety of fabric and leather options.
- · Available with linking gliders.
- · Stackable on floor up to 10 pcs. without upholstery | 6 pcs. with upholstery.
- ·Stackable on trolley up to 15 pcs. without upholstery | 6 pcs. with upholstery.
- · Suitable for a wide variety of private and public environments.
- · Qualified for contract use.

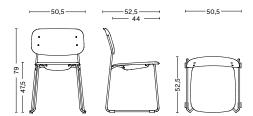
DIMENSIONS



SOFT EDGE 50 CHAIR WIDTH 50,5 CM | 19.9" DEPTH 52,5 CM | 20.7" HEIGHT 79 CM | 31.1" SEAT HEIGHT 47,5 CM | 18.7" SEAT DEPTH 44 CM | 17.3"



SOFT EDGE 51 CHAIR | UPHOLSTERY WIDTH 50,5 CM | 19.9" DEPTH 52,5 CM | 20.7" HEIGHT 79 CM | 31.1" SEAT HEIGHT 47,5 CM | 18.7" SEAT DEPTH 44 CM | 17.3"



SOFT EDGE 50 CHAIR | SEAT UPHOLSTERY WIDTH 50,5 CM | 19.9" DEPTH 52,5 CM | 20.7" HEIGHT 79 CM | 31.1" SEAT HEIGHT 47,5 CM | 18.7" SEAT DEPTH 44 CM | 17.3"

MATERIALS

SEAT & BACK Moulded plywood seat and back with inner veneer in beech, top and bottom veneer in oak. UPHOLSTERY 10 mm PU foam. BASE 4-legged base in Ø16 mm bent steel tube. STACKING COVER
Polypropylene, soft black.

GLIDER Plastic. Standard on all variants. Suitable for all floorings that are not too sensitive.

OPTIONS

Felt gliders for wooden floors. Linking gliders. CMHR foam (fire retardant).

CONSTRUCTION

2D moulded plywood seat and back mounted to the frame with rivets. Stacking pad in polypropylene mounted underneath the seat.

COUNTRY OF ORIGIN

Denmark.

ACCESSORIES



LINKING DEVICE

Black plastic. Please note, the linking device is not premounted to the frame.





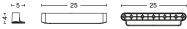
SOFT EDGE CHAIR TROLLEY

Black powder coated steel. Rear wheels with brake. Suitable for transportation and storage.

TROLLEY CAPACITY

Soft Edge 50 Chair max. 15 pcs. Soft Edge 50/51 Chair w. upholstery max. 6 pcs.

LINK TO CHAIR TROLLEY PRESENTATION



HANG UP BRACKET FOR SOFT EDGE

Black plastic. Please note, the hang up bracket is not premounted to the frame. The hang up bracket is not available for upholstered versions.

LINK TO HANG UP BRACKET OVERVIEW

COLOUR & FINISH

Please note that the colour codes are indicative.

SOFT EDGE 50

SOFT EDGE 50	BASE	BLACK POWDER COATED STEEL	CHROMED STEEL
SEAT & BACK		RAL 9005	
BLACK WATER-BASED LACQUERED OAK RAL 9005		•	•
SOFT BLACK WATER-BASED LACQUERED OAK RAL 9004		•	•
HUNTER WATER-BASED LACQUERED OAK NCS S 8010 B90G		•	•
DUSTY GREEN WATER-BASED LACQUERED OAK NCS S 6005 G20Y		•	•
FALL RED WATER-BASED LACQUERED OAK NCS S 6030 R		•	•
SOFT GREY WATER-BASED LACQUERED OAK NCS S 3500 N		•	•
WATER-BASED LACQUERED OAK		•	•
SMOKED WATER-BASED LACQUERED OAK		•	•
SOFT EDGE 51			
	BASE	BLACK POWDER COATED STEEL	
	_		
SEAT & BACK		RAL 9005	
ALL TEXTILES AVAILABLE		•	

FABRIC & LEATHER UPHOLSTERY
Please see our Fabric Overview for approved standard fabrics. LINK TO OVERVIEW

SUSTAINABILITY

HAY focuses on developing long-lasting products that minimise our environmental impact. We optimise the use of sustainable materials such as recycled materials, FSC-certified wood and water-based lacquer, with a growing number of eco-certified products. We have strict regulatory requirements, and the majority of our products are tested to comply with international standards for strength, durability and safety.

LINK TO ENVIRONMENTAL PROFILE

CERTIFICATES



FSC™ LABEL MIX
Made from FSC™-certified wood
and other controlled materials.



EU ECOLABEL

Applies to unupholstered and upholstered models covered in EU-Ecolabelled fabrics. Does not apply to CMHR foam.



INDOOR ADVANTAGE™ GOLD Supports a healthy indoor environment. Confirms to ANSI/BIFMA standards.

TESTS

EN 16139:2013

Furniture - Strength, durability and safety - Requirements for non-domestic seating. L2 Extreme use - Loading according to Test severity L2.

ANSI BIFMA X5.4-2012

American National Standard For Office Furnishings – Lounge and Public Seating – Tests.

WARRANTY

HAY provides a 5-year product warranty. Spare parts are available throughout the 5-year warranty period. Please contact the HAY sales team for further information about the warranty terms and conditions.

CARE & MAINTENANCE

Our Care & Maintenance offers guidance for optimal maintenance of your HAY product. It includes advice and instructions on cleaning and caring for specific materials to prolong the life of your furniture. Find the guide at hay.com.

LINK TO CARE & MAINTENANCE

RECYCLING & DISASSEMBLY

The furniture is designed to be a long-lasting furniture made to last for many years. The furniture is 100% recyclable and all parts can be fully separated and recycled. All parts can be delivered to a suitable recycling facility. LINK TO DISASSEMBLY INSTRUCTION MANUAL

DOWNLOADS

Packshots and lifestyle photos, 2D / 3D files, care and maintenance, instructions, test certificates, product fact sheets, and product presentations are available in our Image Bank at hay.com.

LINK TO DIGITAL LIBRARY