

Designed by Robert Dudley Best

PRODUCT



COLOURS





// Charcoal black / Brass





// Matt-White / Brass

// All Brass

Item no.: 001-0713X + style code

Don't polish the brass

DESCRIPTION

Bestlite has been in continuous production since 1930. Robert Dudley Best created Bestlite design. He was highly influenced by the Bauhaus. In the past 80 years, people appreciated the lamps and it decorates many homes, hotels and restaurants worldwide. Loved by architects, designers and design aficionados throughout its 80-year history, today, Bestlite enjoys global iconic status.

VERSION - BESTLITE WALL LAMP BL7

Shade: Charcoalblack, Matt-White or Grey Tube and arm: Brass with lacquered surface

Shade and base: Brass with lacquered surface Tube and arm: Brass with lacquered surface

RAL codes are indicative

- Fabric wire Black:
- Charcoal black/Brass / White inside // RAL 9011 / RAL 9003 // Gloss level 20 / Gloss level 20 Grey w/Brass / White inside // RAL 2604005 / RAL 9003 // Gloss level 30 / Gloss level 20 Brass w/Brass / White inside // / RAL 9003 // / Gloss level 20

- Fabric wire Off-White:
- Matt-White w/Brass / White inside // RAL 9003 / RAL 9003 // Gloss level 20 / Gloss level 20

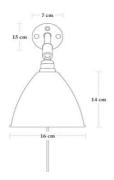
Please contact us for other colours or finishes.

VERSION

Order item - look for part number in the pricelist.

Series contains the following:

BL5, BL6, BL7, BL10



FACTS

MEASUREMENT - L X W X H MM Lamp height: 290 mm Tube length: - mm Shade height: 140 mm Shade diameter: Ø160 mm Cord - total length w/sw: App. 2400 mm Cord - exposed out of lamp: App. 2000 mm

WEIGHT ITEM - LAMP INCL. WIRE 489 g

PACKAGING TYPE

White cardboard box w/ 5ply corrugated

PACKAGING MEASUREMENT - L X W X H CM L:26 x W:28 x H:20 cm

WEIGHT PACKAGING - MATERIAL TYPE

- Paper Egg crate: 280,5 g PE polybag: 60 g
- Cardboard inside: 26 g

WEIGHT PACKAGING - TOTAL

NUMPER OF PARCELS

LIGHT SOURCE

- Socket: E14 base
- Recommended light source: All fluorescens light bulbs
- Recommended wattage: 9 W ≈ (40 WATT incan
- Max wattage: 13 W
- Recommended light source: Halogen light bulb Recommended wattage: 28 W $_{\simeq}$ (40 WATT incandeso
- Max wattage: 28 W
- All lamps can be fitted with a dimmer. Please contact your local electrician.
- Lightbulb not included



Designed by Robert Dudley Best

CLEANING AND MAINTENANCE

Use a soft damp cloth when cleaning your Bestlite lamp. Do not use household cleaners.

ACCESSORIES

Item no.: 001-99058A plug EU

ENVIRONMENT

TESTS

CERTIFICATION AND LABELS

CE-CERTIFIED



STOCK - BL7*

Cord, switch on wallbracket. 2 pin plug











Luminaires accepted for mounting on a flammable base

KOMPONENTS

01 // Shade Ø16 cm. 05 // E14 lamp holder

10 // Insulating ring

11 // Internal shade ring 12 // External shade ring

13 // Lamp holder cove

15 // Universal joint 17 // Bestlite arm

38 // Textile covered cord 41 // Push button switch 42 // Cover for push button switch

46 // Wall bracket

49 // Screw 9x19 mm.

51 // Mounting plate Ø7 cm

58 // Plug

MATERIAL


Shade: Charcoalblack, White or Grey
Tube and arm: Brass with lacquered surface

Shade and base: Brass with lacquered surface Tube and arm: Brass with lacquered surface

INSTALLATION INSTRUCTIONS

The Bestlite key:


It's a practical tool that enables you to fasten the lamp arm. Simply use it like a screwdriver in the slot in the Bestlite nut.








BESTLITE





Item no.: 001-0713X